MARKET WRAP

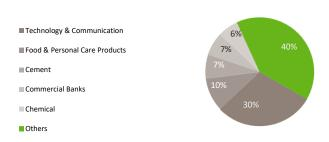


KSE-100 Index		KSE-All Index		KSE-30 Index		KMI-30 Index		KMI-All Index		
	142 mn	▲ 0.04%	738 mn	▲ 0.14%	24 mn	▼ -0.07%	28 mn	▼ -0.22%	310 mn	▲ 0.10%
	78,897.72	34.38	50,814.83	71.83	25,007.87	-18.18	125,429.4	-273.98	35,572.31	34.83

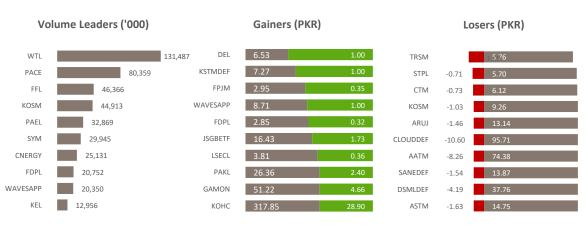
Market Summary

The stock market on Friday opened on a positive note. However, it reversed the earlier gains in the second half and concluded the session in the green zone amid profit taking by the investors. The Benchmark KSE-100 index made an intra-day high and low at 79,254.25 (390.91 points) and 78,917.29 (53.95 points) respectively while closed at 78,897.72 by gaining 34.38 points. PKR in today's interbank appreciated by Rs 0.1088 against USD and closed at Rs278.5662. The value of shares traded during the day was Rs12.839 billion. Market capitalization stood at around Rs10.492 trillion. Overall, trading volumes for the day decreased to 738.39 million shares compared with Thursday's tally of 769.78 million. WTL was the volume leader with 131.5 million shares, gaining Rs0.07 to close at Rs1.41. It was followed by PACE with 80.4 million shares, gaining Rs0.49 to close at Rs6.15 and FFL with 46.4 million shares, gaining Rs0.57 to close at Rs9.6.

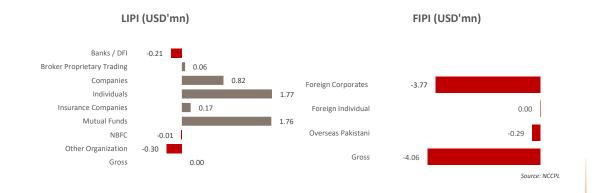




Source: PSX



Source: PSX



Abbasi and Company (Private) Limited

PORTFOLIO INVESTMENTS (SECTOR WISE)



(USD' mn)

		Cement	Banks	Fertilizer	Food	E&P	омс	Power	Tech	Textile	Others	Gross
	Banks / DFI	0.01	-0.24	0.40	0.02	-0.11	-0.01	-0.08	-0.00	0.02	-0.22	-0.21
	Broker Proprietary Trading	-0.03	0.05	0.01	0.00	-0.09	-0.03	0.06	-0.04	0.00	0.12	0.06
	Companies	0.00	0.29	-0.56	0.05	1.05	0.00	0.04	-0.03	-0.02	0.01	0.82
LIPI	Individuals	0.13	0.24	0.62	0.00	0.25	0.01	0.14	0.41	0.03	-0.07	1.77
Portfolio	Insurance Companies	-0.00	0.04	0.07	-0.00	-0.00	0.01	-	0.00	-	0.06	0.17
	Mutual Funds	0.01	0.15	1.75	-0.01	-0.17	-0.00	0.12	-0.06	0.00	-0.04	1.76
	NBFC	-	-	-0.00	-0.00	-0.00	-	-0.00	0.00	-	-0.00	-0.01
	Other Organization	-0.01	-0.31	0.03	-0.00	-0.03	0.00	0.03	-0.00	-0.00	-0.01	-0.30
	LIPI Total	0.12	0.22	2.33	0.06	0.90	-0.01	0.31	0.28	0.03	-0.17	4.06

(USD' mn)

		Cement	Banks	Fertilizer	Food	E&P	ОМС	Power	Tech	Textile	Others	Gross
	Foreign Corporates	-0.05	-0.23	-2.33	-	-0.90	0.00	-0.39	0.17	-0.00	-0.04	
FIPI Portfolio	Foreign Individual	-	-	0.00	-	-	-	-	-	-	-0.00	-0.00
1 01 (10110	Overseas Pakistani	-0.07	0.01	0.01	-0.06	0.00	0.01	0.09	-0.45	-0.03	0.21	-0.29
	Total	-0.12	-0.22	-2.33	-0.06	-0.90	0.01	-0.31	-0.28	-0.03	0.17	-4.06

Source: NCCPL

Abbasi and Company (Private) Limited

INSIDER TRANSACTIONS



Sr. No.	Transaction Date	Symbol	Insider Name	Designation	Buy	Sell	Avg. Rate	Net Shares	Net Value
1	05/Sep/24	IBFL	Ibrahim Holdings (Pvt.) Limited	Substantial Shareholder	861	-	350.00	861	301,350
2	06/Sep/24	AGTL	Samiha Zahid	Independent Director	400	-	368.00	400	147,200
3	05/Sep/24	CHCC	MR. ARIF DINO FARUQUE	Non-Executive Director	-	20,000	166.00	-20,000	-3,320,000
4	05/Sep/24	HBL	Mr. Bakht Nasar Rathore GM	Executive	-	307	119.05	-307	-36,481

Abbasi and Company (Private) Limited

FUTURES OPEN INTEREST



KSE-100 VS % Short Sell Of Total Open Interest



Thursday, September 5, 2024

Top 10 Short Sold Scrips	Short Sell Volume ('000)	% Of Open Interest	% Of Free Float	Last Day Short Sell Vol. ('000)	Change (%)
OCTOPUS-SEP	1,049	40.20%	2.22%	1,070	1.9% ▼
NRL-SEP	236	30.31%	0.90%	231	2.2% ▲
GHNI-SEP	186	26.12%	1.25%	191	2.4% ▼
HUBC-SEP	593	24.07%	0.06%	422	40.6% ▲
SAZEW-SEP	323	18.96%	1.53%	293	10.3% ▲
AIRLINK-SEP	2,342	16.75%	2.37%	2,395	2.2% ▼
GAL-SEP	238	16.56%	1.19%	212	12.1% ▲
DFML-SEP	1,958	15.24%	3.53%	1,972	0.7% ▼
SYM-SEP	1,385	14.77%	1.21%	2,938	52.9% ▼
DGKC-SEP	924	12.36%	0.42%	925	0.1% ▼

DISCLAIMER

This report has been prepared by Abbasi & Company (Private) Limited and is provided for information purposes only. Under no circumstances, this is to be used or considered as an offer to sell or solicitation of any offer to buy. While reasonable care has been taken to ensure that the information contained therein is not untrue or misleading at the time of publication, we make no representation as to its accuracy or completeness and it should not be relied upon as such. From time to time, Abbasi & Company (Private) Limited and or any of its officers or directors may, as permitted by applicable laws, have a position, or otherwise be interested in any transaction, in any securities directly or indirectly subject of this report. This report is provided only for the information of professional advisers who are expected to make their own investment decisions without undue reliance on this report. Investments in capital markets are subject to market risk and Abbasi & Company (Private) Limited accepts no responsibility whatsoever for any direct or indirectly subject or network in the report to its contents. In particular, the report takes no account of the investment objectives, financial situation, and needs of investors, who should seek further professional advice or rely upon their own judgment and account of the investment objectives, financial situation, and needs of investors, who should seek further professional advice or rely upon their own judgment and account of the investment objectives, financial situation, and needs of investors, who should seek further professional advice or rely upon their own judgment and account of the investment objectives, financial situation, and needs of investors, who should seek further professional advice or rely upon their own judgment and account of the investment objectives, financial situation, and needs of investors, who should seek further professional advice or rely upon their own judgment and account of their report accounts of investment of professional variations. The

VALIDITY OF THE PUBLICATION OR REPORT

The information may be subject to change without notice, its accuracy is not guaranteed, it may be incomplete or condensed and it may not contain all material information concerning the company, jurisdiction or financial instruments referred to in this report. The valuations, opinions, estimates, forecasts, ratings or risk assessments herein constitutes a judgment as of the date of this report and were based upon several estimates and assumptions and are inherently subject to significant uncertainties and contingencies. It can be expected that one or more of the estimates on which the valuations, opinions, estimates, forecasts, ratings or risk assessments were based will not materialize or will vary significantly from actual results. Therefore, the inclusion of the valuations, opinions, estimates, forecasts, ratings or risk assessments described herein is not to be relied upon as a representation and/or warranty by Abbasi & Company (Private) Limited and/or its other associated and affiliated companies, that:

- I. Such valuations, opinions, estimates, forecasts, ratings or risk assessments or their underlying assumptions will be achieved, and
- II. There is any assurance that future results or events will be consistent with any such valuations, opinions, estimates, forecasts, ratings or risk assessments stated therein

DEFINITION OF TERMS

TP	Target Price	DDM	Dividend Discount Model	FCF	Free Cash Flows
FCFE	Free Cash Flows to Equity	FCFF	Free Cash Flows to Firm	DCF	Discounted Cash Flows
PE	Price to Earnings Ratio	PB	Price to Book Ratio	BVPS	Book Value Per Share
EPS	Earnings Per Share	DPS	Dividend Per Share	ROE	Return of Equity
ROA	Return on Assets	SOTP	Sum of the Parts	JPB	Justified Price to Book

Ratings are updated to account for any development impacting the economy/sector/company, changes in analysts' assumptions or a combination of these factors.

VALUATION METHODOLOGY

To arrive at our Target Price, Abbasi & Company (Private) Limited uses different valuation methods which include:

- I. Discounted Cash Flow Model
- II. Dividend Discount Model
- III. Relative Valuation Model
- IV. Sum of Parts Valuation

PREPARED BY

Muhammad Rashid Nawaz Phone: (+92) 42 38302028

Ext: 116

Email: haroon@abbasiandcompany.com

RESEARCH DEPARTMENT

6 - Shadman, Lahore Phone: (+92) 42 38302028; Ext: 116, 117 Email: research@abbasiandcompany.com web: www.abbasiandcompany.com

HEAD OFFICE

6 - Shadman, Lahore Phone: (+92) 42 38302028

Email: support@abbasiandcompany.com web: www.abbasiandcompany.com